AZSR1180

180 AMP POWER RELAY

FEATURES

- 180 Amp switching capability
- Contact gap: 3.6 mm
- Dielectric strength 4 kV_{RMS}
- 10kV Surge

CONTACTS

- UL class F insulation(155 °C)
- UL / CUR E365652
- TÜV B0887930013
- CQC 18002210952





CONTACTS			
Arrangement	SPST-N.O. (1 Form A)		
Ratings (max.) switched power switched current continuous current switched voltage	(resistive load) 144000 VA 180 A 180 A 800 VAC		
Rated Loads UL/CUR/TÜV/CQC	180A at 800VAC, resistive, 85°C, 50 cycles 40A at 800VAC on, carry 180A, 40A 800VAC off, resistive, 85°C, 30k cycles		
Contact material	AgSnO ₂ (silver tin oxide)		
Contact gap	3.6 mm		
Contact resistance initial typical	(load contact) ≤ 100 mΩ < 10 mΩ		

COIL			
Nominal coil DC voltages	6, 9, 12, 24, 48		
Dropout voltage	> 5% of nominal coil voltage		
Holding voltage	> 40% of nominal coil voltage		
Coil power nominal holding power at pickup voltage	(at 23 °C) 3 W 480 mW 1687 mW		
Temperature Rise	70 K at nom. coil voltage, 85°C		
Max. temperature	Class F insulation - 155°C (311°F)		

GENERAL DATA			
Life Expectancy mechanical electrical	(minimum operations) 1 x 10 ⁶ see UL/CUR/TÜV/CQC ratings		
Operate Time	40 ms (max.) at nominal coil voltage		
Release Time	15 ms (max.) at nominal coil voltage, without coil suppression		
Dielectric Strength coil to load contacts open load contacts	(at sea level for 1 min.) 4000 V _{RMS} 2600 V _{RMS}		
Surge Voltage	10kV @1.2/50μs (coil to contacts)		
Insulation Resistance	1000 MΩ (min.) at 23°C, 500 VDC, 50% RH		
Temperature Range operating	(at nominal coil voltage) -40°C (-40°F) to 85°C (185°F)		
Vibration resistance	0.062" (1.5 mm) DA at 10–55 Hz		
Shock	10 g		
Enclosure protection category material group flammability	P.B.T. polyester RT II, flux proof IIIa UL94 V-0		
Terminals	Tinned copper alloy, P. C.		
Soldering max. temperature max. time	270 °C 5 s		
Dimensions length width height	63.3 mm (2.49") 62 mm (2.44") 41.7 mm (1.64")		
Weight	265 grams (approx.)		
Compliance	UL 508, IEC 61810-1, RoHS, REACH		
Packing unit in pcs	5 per plastic tray / 50 per carton box		



www.ZETTLER-group.com page 1 of 3 2023-12-27

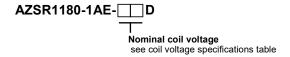
AZSR1180

COIL VOLTAGE SPECIFICATIONS

Nominal Coil VDC	Must Operate VDC	Min. Holding VDC	Max. Cont. VDC	Resistance Ohm ± 10%
6	4.5	2.4	6.6	12
9	6.7	3.6	9.9	27
12	9.0	4.8	13.2	48
24	18.0	9.6	26.4	192
48	36.0	19.2	52.8	768

Note: All values at 23°C (73°F), upright position, terminals downward.

ORDERING DATA

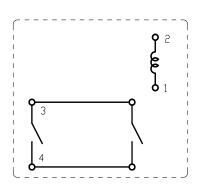


Example ordering data

AZSR1180-1AE-12D With 12 VDC coil

WIRING DIAGRAMS

Viewed towards terminals

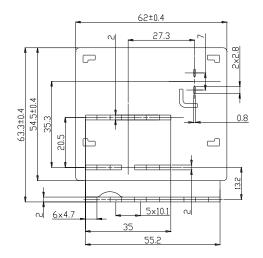


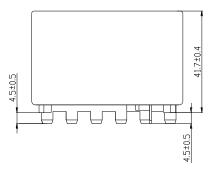
NOTES

- 1. All values at 23°C (73°F).
- 2. Relay may pull in with less than "Must Operate" value.
- 3. Provide sufficient PCB cross section as heat spreader on terminals.
- 4. Specifications subject to change without notice.

MECHANICAL DATA

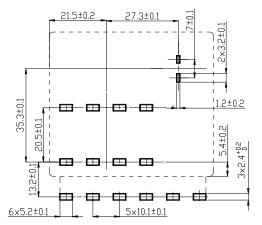
Dimensions in mm. Tolerance: ±0.3mm





PC BOARD LAYOUT

Viewed towards terminals. Dimensions in mm.



AZSR1180

DISCLAIMER

This product specification is to be used in conjunction with the application notes which can be downloaded from the regional ZETTLER relay websites. The specification provides an overview of the most significant part features. Any individual applications and operating conditions are not taken into consideration. It is recommended to test the product under application conditions. Responsibility for the application remains with the customer. Proper operation and service life cannot be guaranteed if the part is operated outside the specified limits.

ZETTLER GROUP

Building on a foundation of more than a century of expertise in German precision engineering, ZETTLER Group is a world-class enterprise, engaged in the design, manufacturing, sales and distribution of electronic components. Our industry leadership is based on a unique combination of engineering competence and global scale.

For more information on other ZETTLER Group companies, please visit <u>zettler-group.com</u>. For support on this product or other ZETTLER relays, please visit one of the group sites below.

SITES FOR ZETTLER RELAYS

NORTH AMERICA

American Zettler, Inc. www.azettler.com sales@azettler.com

EUROPE

Zettler Electronics, GmbH www.zettlerelectronics.com office@zettlerelectronics.com

Zettler Electronics, Poland www.zettlerelectronics.pl office@zettlerelectronics.pl

CHINA

Zettler Group, China www.zettlercn.com relay@zettlercn.com

ASIA PACIFIC

Zettler Electronics (HK) Ltd. <u>www.zettlerhk.com</u> <u>sales@zettlerhk.com</u>



www.ZETTLER-group.com page 3 of 3 2023-12-27